
APPENDIX B – SUMMARY OF FLEXIBLE PUBLIC TRANSPORTATION SURVEY RESPONSES

Flexible Transit Service Survey Part II

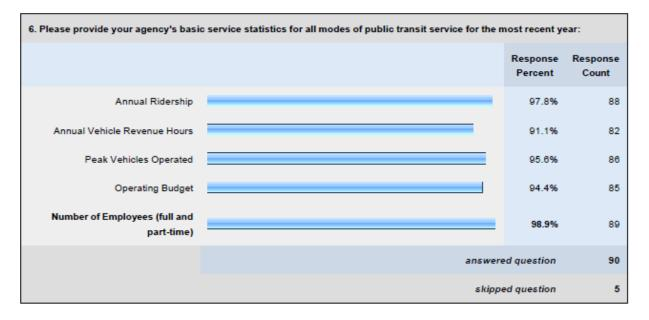
1. What is the name of your agency?		
		Response Count
		95
	answered question	95
	skipped question	0

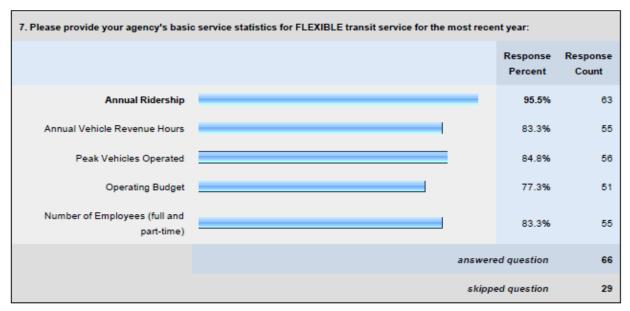


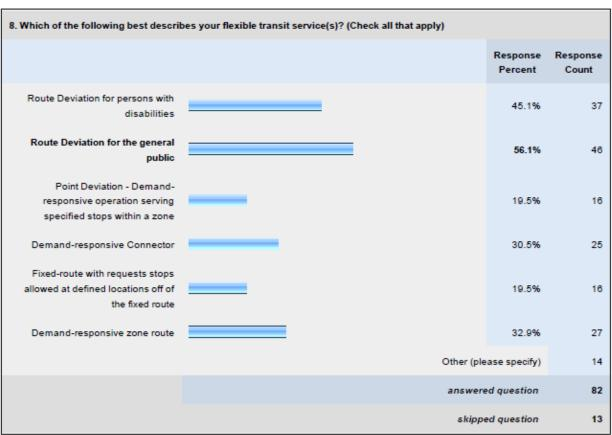
3. Which of the following best describes your agency?			
		Response Percent	Response Count
Private, not for profit		28.2%	24
Private, for profit	=	3.5%	3
City Department		16.5%	14
County Department		21.2%	18
Transit Authority or District		30.6%	26
	Other (ple	ease specify)	9
	answere	ed question	85
	skipp	ed question	10

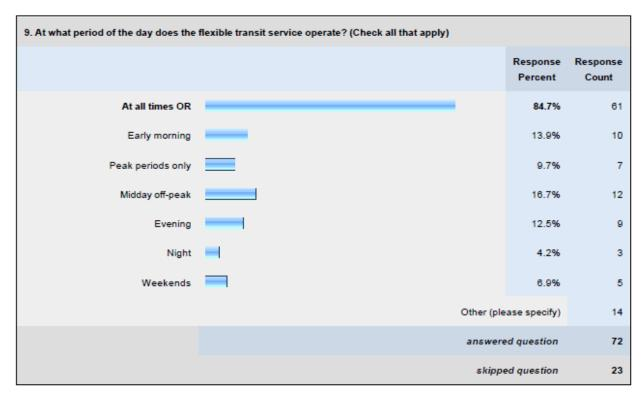
4. What is the population of your agency's service area?		
	Response Count	
	91	
answered question	91	
skipped question	4	


5. How many square miles is your service area?		
	Response Count	
	83	
answered question	83	
skipped question	12	










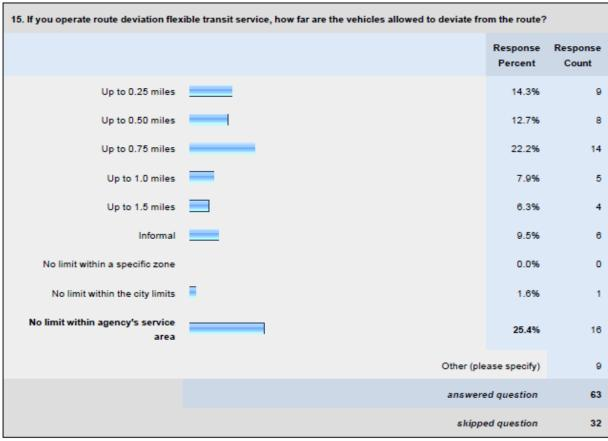




12. Do you have a productivity standa	ards for your flexible transit service?	
	Respons Percent	
No	77.8	63
Yes	22.2	6 18
	If yes, please describ	e 22
	answered questio	n 81
	skipped questio	14

13. How many passengers per vehicle revenue hour do you carry on your flexible transit service?		
	Response Count	
	70	
answered question	70	
skipped question	25	

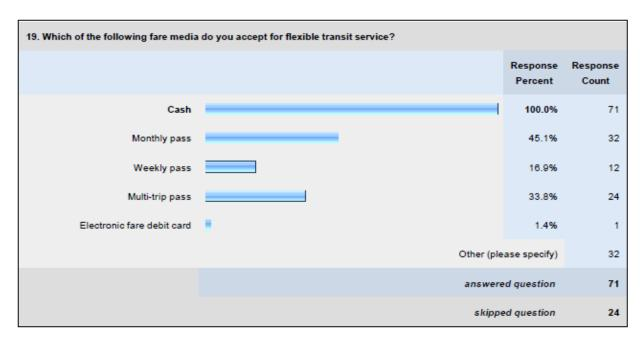


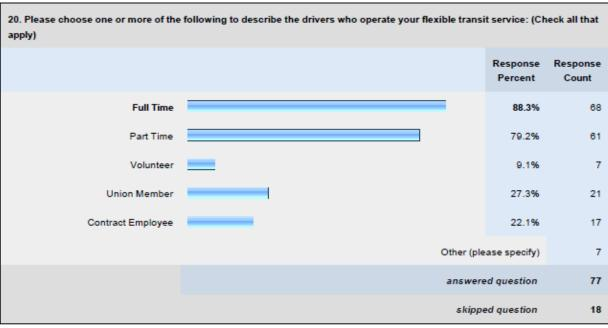


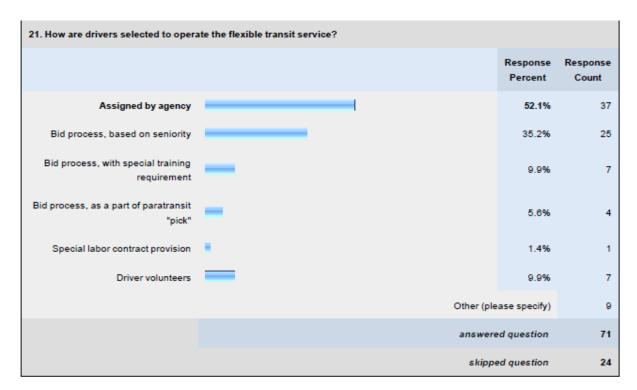
16. For your flexible transit service, what percentage of your total passenger trips use the flexible transit feature?		
	Response Count	
	66	
answered question	66	
skipped question	29	


17. Is the fare charged for the flexible transit service?	transit service different from the fare charged for fixed-route an	d/or demand-	responsive
		Response Percent	Response Count
Yes		29.3%	22
No		70.7%	53
	If yes, is the fare higher or lower than the fare for the convention	onal service?	23
	answere	ed question	75
	skipp	ed question	20


18. What is the fare charged for flexible transit service?	
	Response Count
	71
answered question	71
skipped question	24

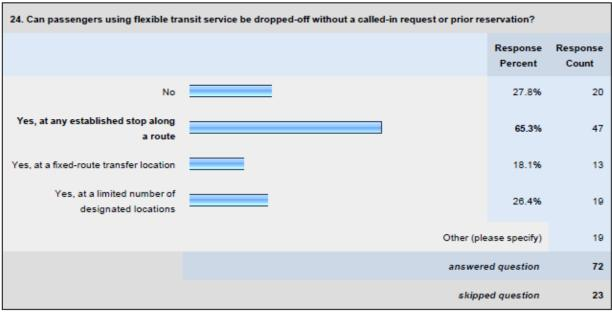


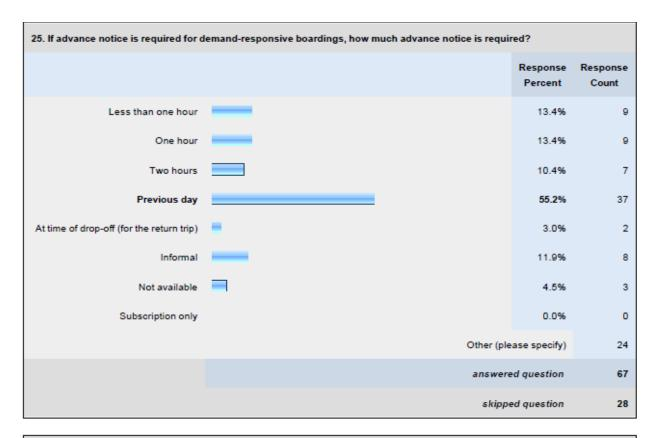


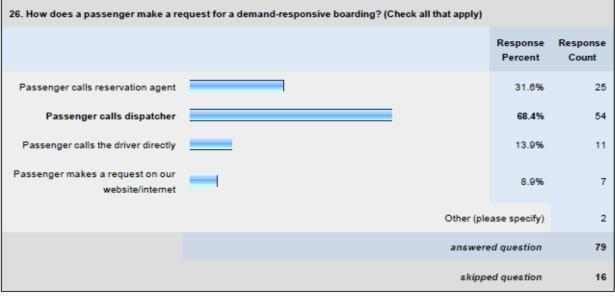




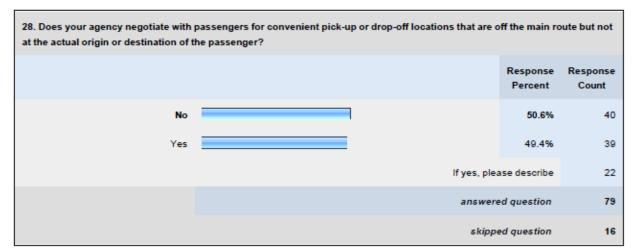


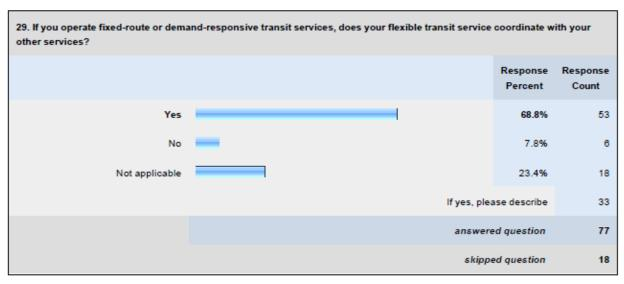






27. If a dispatcher or scheduler notifies the driver of pick-up or drop-off requests, how does the dispatcher communicate with the driver?			
		Response Percent	Response Count
Cell phone		47.4%	36
Mobile data terminal (MDT)		11.8%	9
Radio		75.0%	57
	Other (ple	ease specify)	12
	answere	ed question	76
	skipp	ed question	19





30. If you operate route deviation, flexible route segments or request stop flexible transit service, how do you schedule your service? A complete route is scheduled,			
		ponse	Response Count
with time for a limited number of short deviations to known locations		37.2%	29
with time for deviations to unspecified locations, but only within short portions of the route	_	14.1%	11
with time for deviations throughout the route to unspecified locations		32.1%	25
Not applicable		26.9%	21
	Other (please s	pecify)	7
	answered que	estion	78
	skipped qu	estion	17

31. If you operate point deviation, zone routes or demand responsive connector service, how do you schedule your service?			
	Respo Perce		esponse Count
A few time points are scheduled with most of the time available for deviations	25	7%	18
One or two time points are scheduled, with all remaining time available for deviations		4%	8
One or two time points are scheduled, with all time, except laoyover at transfer points available for deviations	2	9%	2
Not applicable	64	3%	45
	Other (please spec	ify)	6
	answered quest	on	70
	skipped quest	ion	25

